Round Damper • 7½" Deep • Single Thickness Blade • Tight Closing • Extruded Aluminum

Page 1

Suggested maximum 4 in. w.g. differential pressure

Standard Construction and Materials

FRAME: .080" thick (nominal) extruded aluminum, 71/2" deep. BLADE: .080" thick (nominal) extruded aluminum, reinforced for

frames over 18" dia.

SHAFT: ½" dia. extruded aluminum. BEARINGS: Flange Oilite Bronze.

SEALS: On frame, 1/4" thick closed cell neoprene. Temperature range is -35°F to 180°F.

CONTROL ROD: Cadmium plated steel.

FINISH: Mill.

Minimum Size

4" O.D.

Notes

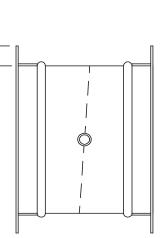
1. Dampers are available in 1" increments only.

36" O.D.

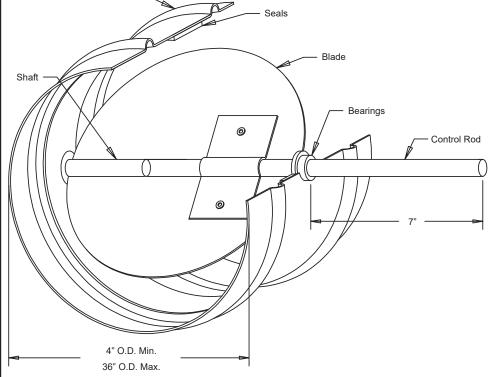
Frame

- 2. Please contact the factory for damper sizes larger than 36" diameter.
- 3. 1/4" nominal deduction will be made to the opening size given.
- 4. To calculate approximate shipping weight (lbs./in.), use following formula:

Damper Circumference (Diameter [in.] × 3.141) × 0.3 Damper Sizes Maximum Size



Equal Leg Angles are available. They are welded to frames at intermittent spacing and caulked between welds. Flange Height "D" varies with Damper Diameter.



Please inquire for larger sizes.

Item #	Qty	Damper Size O.D.	Tagging		Remarks			Union Made
			ļ		 			
Arch. / Eng.:			EDR:		ECN:		Job:	
Contractor:								
Project:			Date:		DWN:		DWG:	

In the interest of product development, Cesco Products reserves the right to make changes without notice.

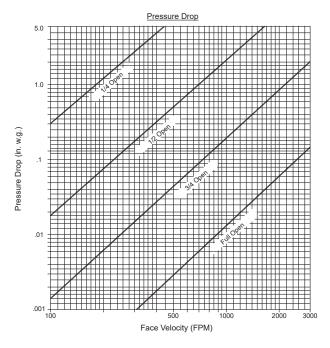


Round Damper • 7½" Deep • Single Thickness Blade • Tight Closing • Extruded Aluminum

Page 2

Pressure Drop Data

Pressure Drop Ratings are based on AMCA Standard 500 using test set-up 5.3 for Dampers installed with Duct Upstream and Downstream. Static Pressures are corrected to 0.075 lb./cu.ft. air density.



Air Leakage Data

Air Leakage Ratings are based on AMCA Standard 500 using test set-up 5.4. Air Leakage is corrected to 0.075 lb./cu.ft. air density.

